REVISIONS				
SYM	DESCRIPTION	BY	APP	DATE

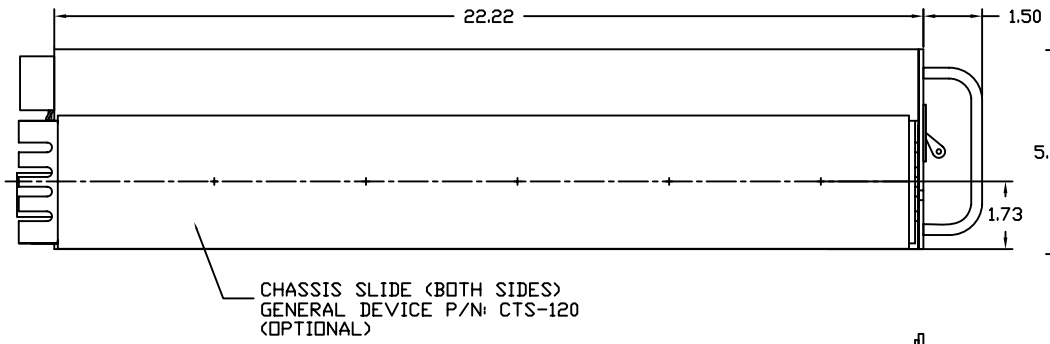

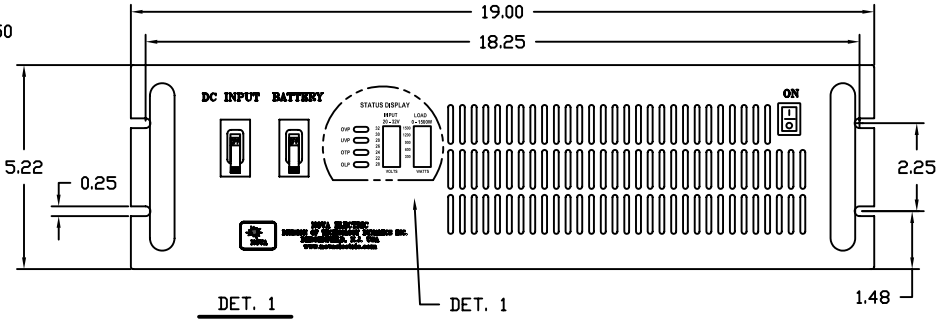

DET. 1
SCALE 2 TO 1



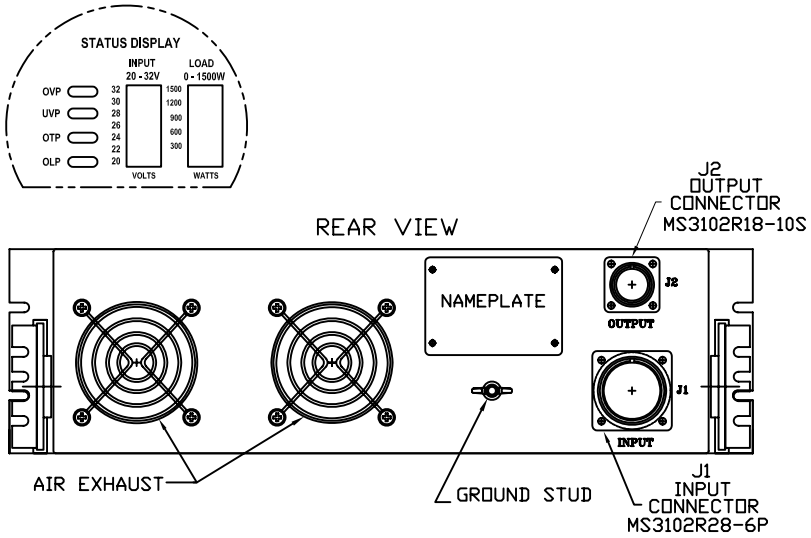

CONNECTORS PIN DESIGNATION

J1	DC INPUT MS3102R28-6P	
	PIN A	+ 28V
	PIN B	28V RET
	PIN C	GND

J2	AC OUTOUT MS3102R18-10S	
	PIN A	120VAC
	PIN B	AC RET
	PIN C	GND
	PIN D	SPARE

NOTES:

1. ALL DIMENSIONS ARE IN INCHES.
2. EXTERIOR COLOR ANSI #61 GRAY SEMI-GLOSS.
3. APPROXIMATE WEIGHT: 60 LBS.
4. RUGGEDIZED.

UNLESS OTHERWISE SPECIFIED: DIMENSIONS ARE IN INCHES. TOLERANCES: FRACTIONS – ; DECIMALS .XX=± .02 .XXX=± .010 ; ANGLES ±.50°	THIS DRAWING CONTAINS PROPRIETARY INFORMATION AND MAY NOT BE REPRODUCED WITHOUT THE PERMISSION OF NOVA ELECTRIC.	NOVA ELECTRIC A DIV. OF TECHNOLOGY DYNAMICS INC. 100 SCHOOL STREET BERGENFIELD, N.J. 07621-2915
MATERIAL: –	DRAWN V.T. DATE 02/07/05	TITLE: DC INPUT UPS CGLUPS 1.5K
	CHECKED DATE	
FINISH: –	APPROVED J.L. DATE 02/07/05	SIZE D — 9981014 — REV. –
HTTP://WWW.NOVAELECTRIC.COM		SCALE 1 — CAGE: 29019 — SHEET 1 OF 1